

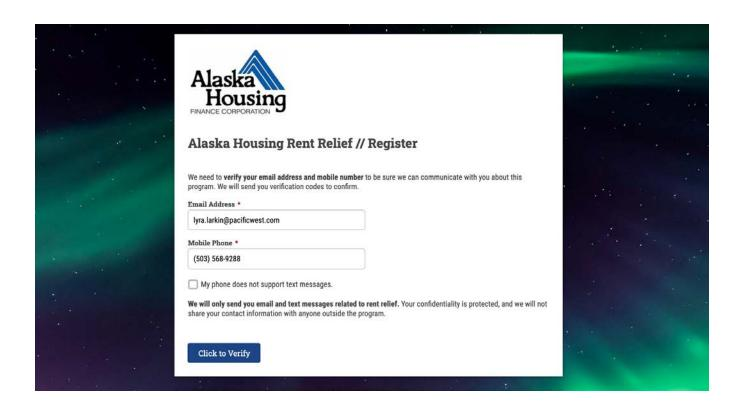
Alaska Housing Rent Relief Application Process

1. Check Eligibility

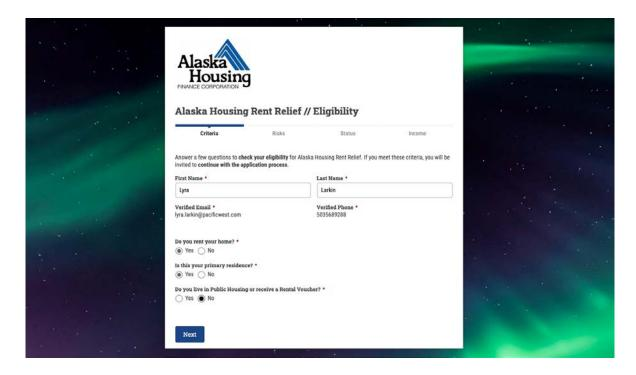
To begin the application process, applicants must first check their eligibility, and verify their contact information. The <u>eligibility checker</u> can be found on the <u>Alaska Housing Relief Website</u>.

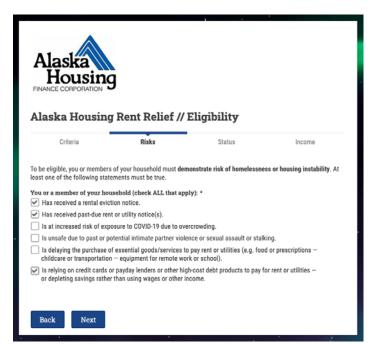


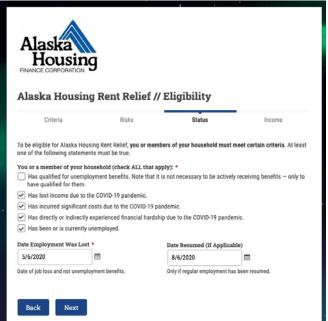
Once at the Eligibility Checker, the applicant will need to enter and verify both their email address and phone number.

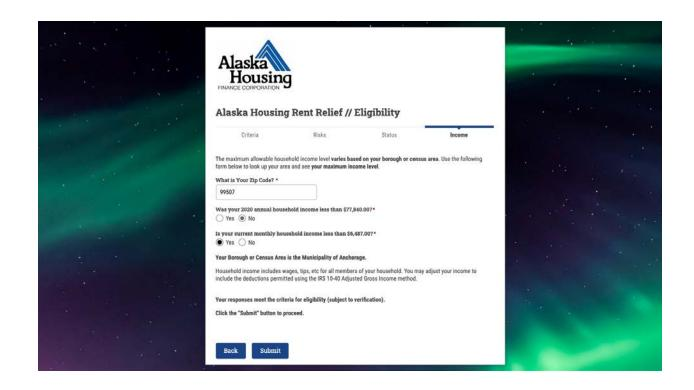


Once the applicant's contact information is verified, they will then be prompted to input information to determine their eligibility.

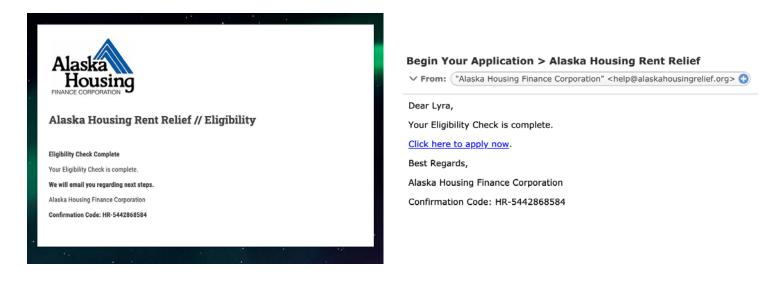






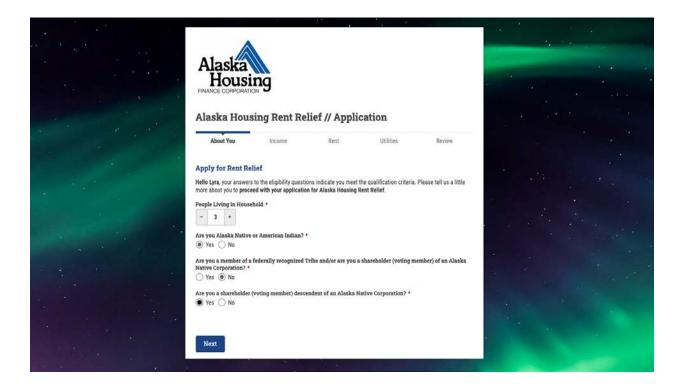


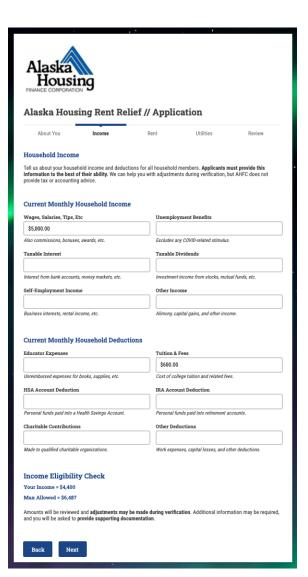
If the applicant meets the eligibility criteria, an email will be sent to the provided verified email address with a link to the application.



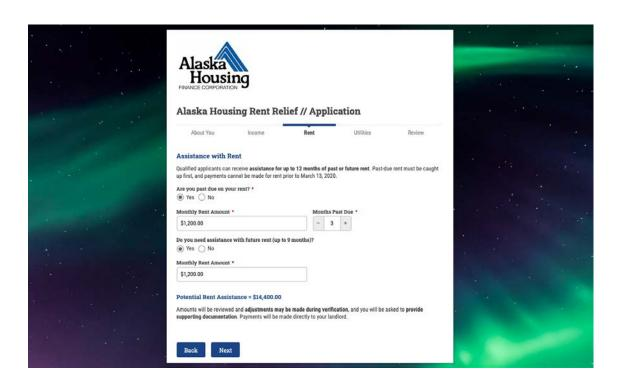
2. Application

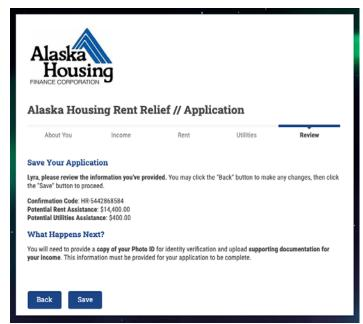
Now pre-approved, more in depth information is collected in the application phase to determine each applicant's potential rent/utility relief.





LOUSING REAL HOUSING RENT Relief //		
out You Income		
out You Income		
out You Income		
	D Halliel	_
noo with Utilities	Rent Utilities	Review
nice with Othities		
nclude electric, gas, water and sewer, trash rem led as part of your rent are not eligible for separ	oval, and heating costs (such as fur ate assistance.	el oil). Any utilities which
past due on any utilities?		
○ No		
Past Due Total *	Months Past Due *	
	- 3 +	
\$340.00 Gas Past Due Total		
	Months Past Due	
	- +	
Water & Sewer Past Due Total	Months Past Due	
	- +	
moval Past Due Total *	Months Past Due *	
	- 1 +	
Heating Costs Past Due Total	Months Past Due	
	- +	
of these past due totals reverted to your land	ilord? *	
○ No ○ Don't Know		
esponsibility may revert to your landlord if utility bills	remain unpaid for an extended period.	
tilities have reverted to your landlord? *		
ric		
er & Sewer		
h Removal		
ing Costs		
al Utilities Assistance = \$400.00		
will be reviewed and adjustments may be made	during verification, and you will be	asked to provide
g documentation. Payments will be made direc		



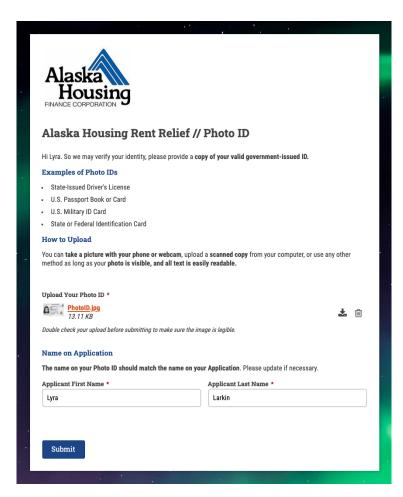




3. Uploading Supporting Documents

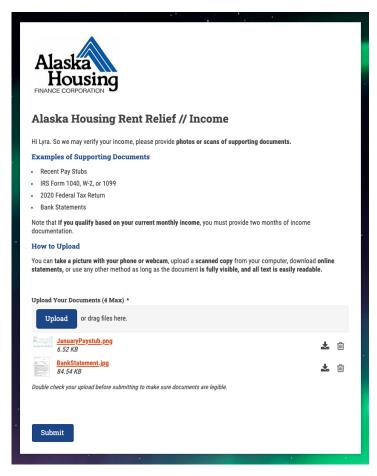
Once the application has been submitted, emails inviting applicants to upload a photo ID, and income verification as supporting documents are sent.













After all of these steps are complete the application and supporting documentation are routed to the Back Office for review. Further instructions and the next steps in the application process will be sent by email after approval.